

# 

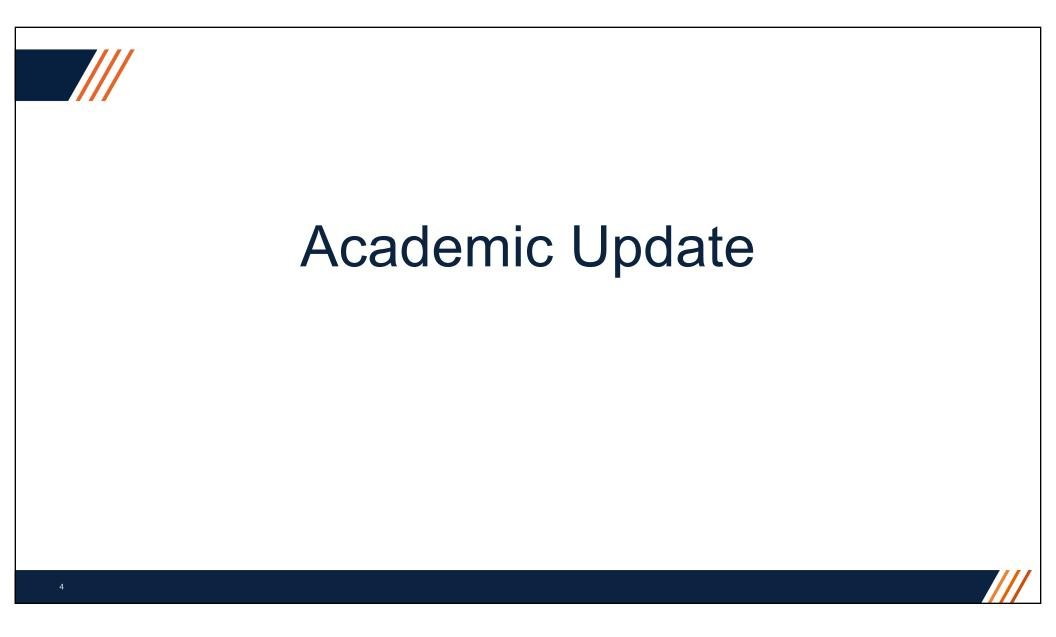
- •What are the responsibilities of the CIA and FAR?
- Academic Update
- Some Reminders
- Takeaways from My First Year



# WHAT ARE THE RESPONSIBILITIES OF THE CIA AND FAR?

- Committee on Intercollegiate Athletics
  - -University Committee
  - -6 Appointed Faculty & 14 Ex-officio Members
  - -Charge
- Faculty Athletics Representative
  - -Required by the NCAA
  - -Must be Independent of Athletics Reports to President Roberts
  - -Two Prong Charge
  - -Chair of the CIA





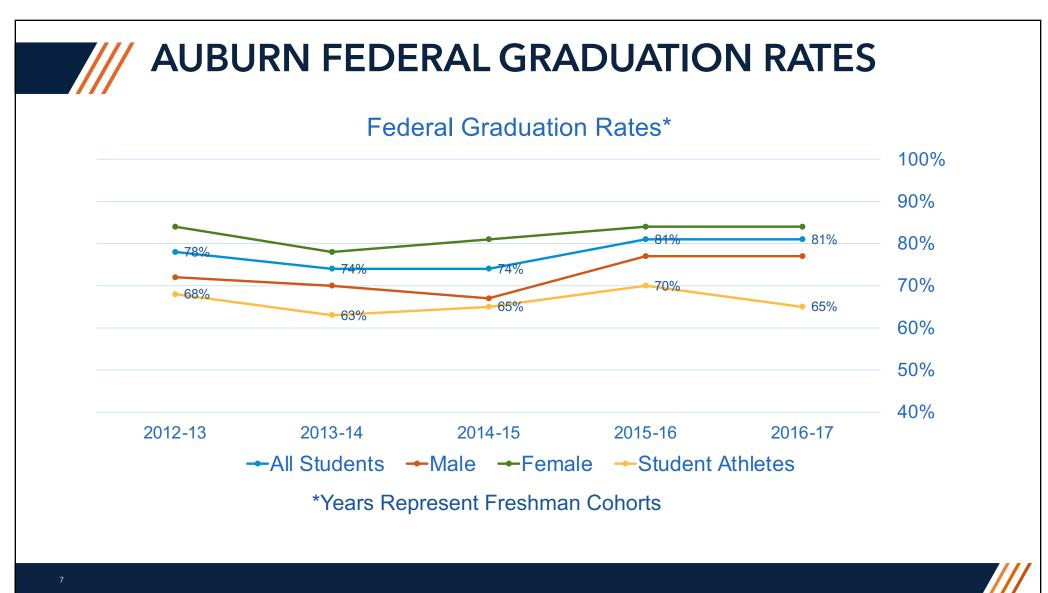
### GENERAL ACADEMIC INFORMATION

- How many Student Athletes are enrolled at Auburn?
- What THREE colleges enroll the most SAs?
- What percentage of SAs had a 3.0 GPA or greater in Fall 23?
- What percentage of SAs had a 4.0 GPA in Fall 23?



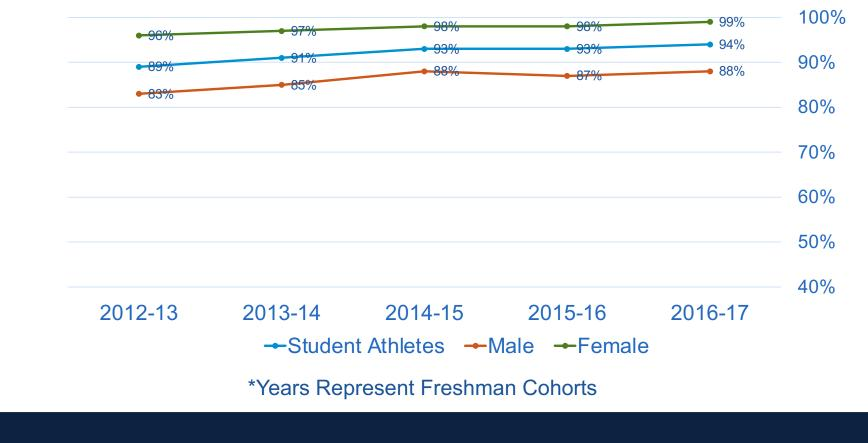
#### ACADEMIC PROGRESS FEDERAL GRADUATION RATES

- FGR Federal Graduation Rate
  - -Counts all transfers as academic failures
  - -Essentially measures % of students who complete BA/BS from initial school within 6 years
- GSR Graduation Success Rate
  - -Student Athletes Receiving Aid Only
  - -Division I rate that accounts for transfers in/out
  - -Also tracks graduation over six years



### **AUBURN GRADUATION SUCCESS RATES**

#### **Graduation Success Rates\***





- Academic Progress Rate APR
  - -A term-by-term measure of academic eligibility and retention
  - -Each student-athlete receiving athletic aid earns **one point for staying in school** and **one point for being academically eligible** 
    - The total points earned divided by total possible x 1000 = APR



### AUBURN APR – MEN'S SPORTS

By Sport - Men's	4-Year APR	2021-22 APR	All Division I
Baseball	981	1,000	977
Men's Basketball	994	1,000	967
Men's Cross Country	1,000	1,000	983
Football	985	1,000	962
Men's Golf	1,000	1,000	988
Men's Swim and Dive	991	1,000	985
Men's Tennis	965	1,000	986
Men's Track	980	947	974



### AUBURN APR - WOMEN'S SPORTS

By Sport - Women's	4-Year APR	2021-22 APR	All Division I
Women's Basketball	975	1,000	982
Women's Cross Country	988	973	989
Women's Golf	1,000	1,000	993
Women's Gymnastics	1,000	1,000	994
Softball	975	979	988
Women's Soccer	1,000	1,000	989
Women's Swim and Dive	996	1,000	992
Women's Tennis	982	1,000	991
Women's Track	990	991	984
Women's Volleyball	1,000	1,000	990

## REMINDERS

- Impermissible Benefits SAs are not allowed exceptions to maintain eligibility
  - -Do not offer accommodations you would not offer to another student.
- Missing class for competition AU Make-up Policy
- Faculty/Staff Ticket Policy
  - -Do not sell tickets for more than face value



### SOME GENERAL TAKEAWAYS

- Our Student Athletes work incredibly hard on and off/out of the field/pool/track/pitch/court/course
- Student Athletes are generally satisfied with their academic experience
- SOME Faculty are not following University Academic Policies – This affects ALL students
- Faculty/Staff Ticket Policy Abuses

