

# **SUMMARY OF REVENUE**

AUBURN UNIVERSITY - MONTGOMERY OCTOBER 1, 2017-SEPTEMBER 30,2018

,004 ,915 ,919 ,678 ,000 ,000	DTAL C   22,880,004 1   114,915 2   22,994,919 43,264,988   485,000 150,000	O.00%	PERCENT TO TOTAL 23.24%
,915 ,919 2 ,678 4 ,000 ,000 ,000	114,915 22,994,919 43,264,988 485,000 150,000	0.00%	23.24%
,915 ,919 2 ,678 4 ,000 ,000 ,000	114,915 22,994,919 43,264,988 485,000 150,000	0.00%	23.24%
,678 4 ,000 ,000 ,000	13,264,988 485,000 150,000	0.00%	23.24%
,000 ,000 ,000	485,000 150,000		
,000 ,000 ,000	485,000 150,000		
,678 4	1,300,000		
	45,199,988	-5.98%	42.96%
,536 ,612 ,000 ,000	950,927 1,006,115 350,000		
,148	2,307,042	65.98%	3.87%
,745 7	70,501,949	-1.67%	70.07%
,265 1	12,350,019	3.34%	12.90%
	8,514,829 8,467,745		
,448 1	16,982,574	-0.80%	17.03%
	99,834,542	-0.90%	100.00%
1	,745 7 ,265 1 ,265 1 ,275 1 ,2	,745 70,501,949 ,265 12,350,019 ,265 8,514,829 ,428 8,467,745 ,448 16,982,574	,745 70,501,949 -1.67% ,265 12,350,019 3.34% ,265 8,514,829 ,428 8,467,745 ,448 16,982,574 -0.80%

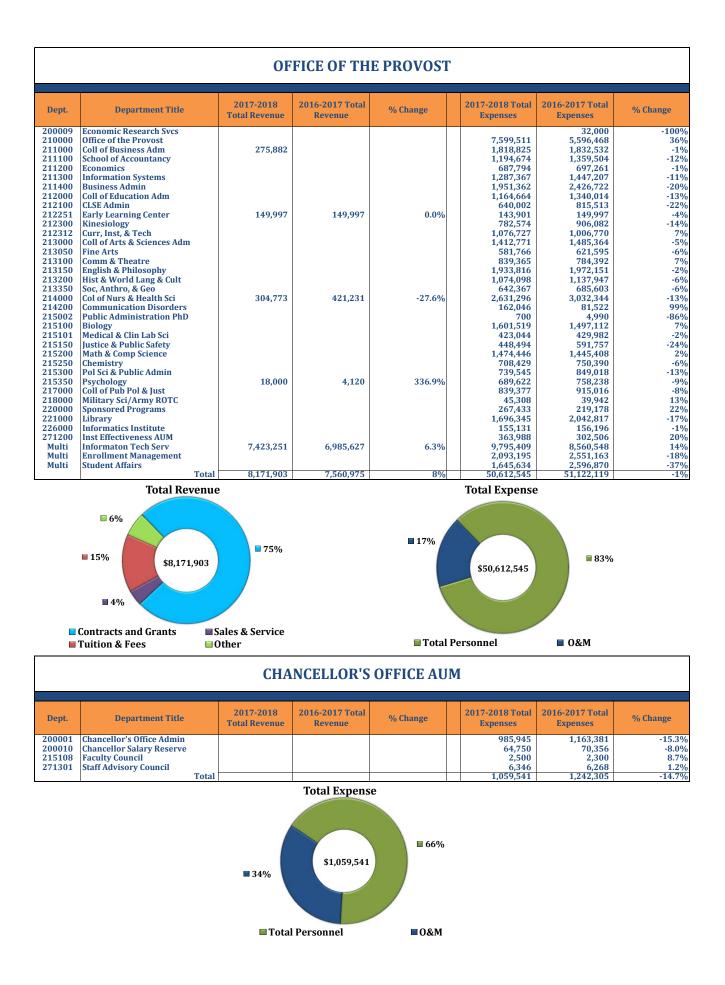
# Auburn Montgomery Campus Operating Budget

### Summary of Revenues by College/Area FY 2017-2018

	500	510	520	530	540	550	560	570	
College/Unit	State Appropriations	Tuition & Fees	Government Appropriations	Contracts & Grants	Gifts & Private Support	Investment Income	Sales & Services	Other	Total
Athletics AUM									
Chancellor's Office AUM									
Office of the Provost		1,205,882					322,773	499,997	8,171,903
Strategic Communication & Mktg									
VC for Advancement & Alumni Service									
VC for Financial & Admin Serv AUM	22,880,004	41,292,796		560,000	8,801,020	320,000	12,762,265	1,090,000	87,706,085
VC for University Outreach AUM	114,915			1,342,177			919,083	677,295	3,053,470
Total Revenue Budget	22,994,919	42,498,678		8,045,428	8,801,020	320,000	14,004,121	2,267,292	98,931,458

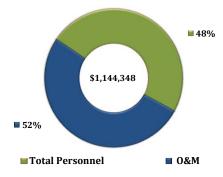
## Summary of Expenses by College/Area

FY 2017-2018										
	600	610	620	700	730	770	772	800		
College/Unit	Salaries	Wages	Emp. Benefits	Other Operating Exp	Student Aid	Intd'l Credits	Central Unit Alloc	Transfers	Total	
Athletics AUM	841,810	86,000	288,549	445,625	1,515,000				3,176,984	
Chancellor's Office AUM	466,930	70,925	166,706	354,980					1,059,541	
Office of the Provost	28,287,402	3,968,390	9,450,353	8,831,400	75,000				50,612,545	
Strategic Communication & Mktg	254,500	169,530	130,318	590,000					1,144,348	
VC for Advancement & Alumni Service	246,285	62,900	96,157	29,700					435,042	
VC for Financial & Admin Serv AUM	1,734,577	1,914,520	1,038,161	23,411,512	4,039,000	(6,196,450)	5,836,446	7,421,762	39,199,528	
VC for University Outreach AUM	952,480	316,440	394,635	1,639,915					3,303,470	
Total Expense Budget	32,783,984	6,588,705	11,564,879	35,303,132	5,629,000	(6,196,450)	5,836,446	7,421,762	98,931,458	



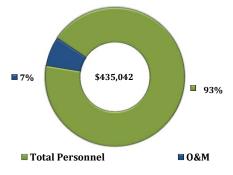
	STRATEGIC COMMUNICATION & MARKETING											
Dept.	Department Title	2017-2018 Total Revenue	2016-2017 Total Revenue	% Change	2017-2018 Total Expenses	2016-2017 Total Expenses	% Change					
200303 200308	Strat Comm & Mkt University Advertising Warhawk Spirit Award Strat Com & Mkt Sal Res				561,348 583,000	638,456 600,000 1,750 3,062	-12.1% -2.8% -100.0% -100.0%					
	Total				1,144,348	1,243,268	-8.0%					

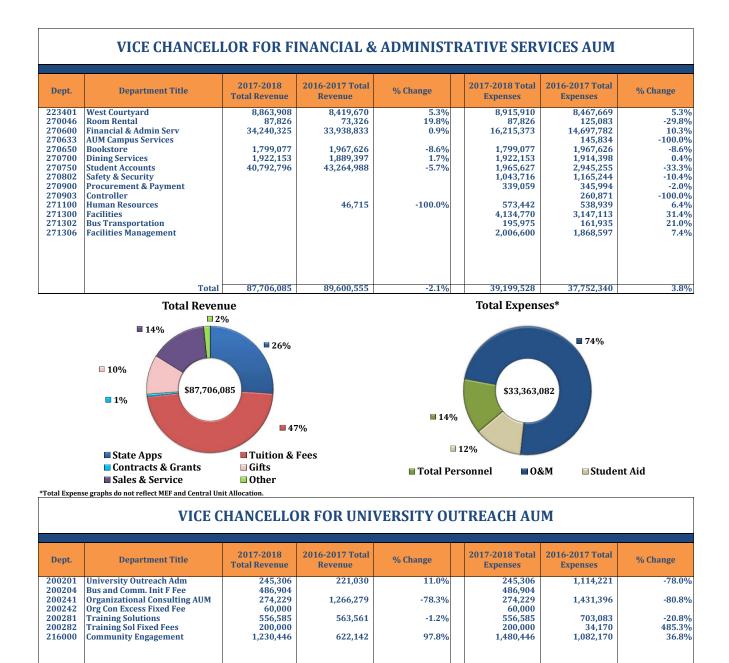
### **Total Expense**



VICE CHANCELLOR FOR ADVANCEMENT & ALUMNI SERVICES											
Dept.	Department Title	2017-2018 Total Revenue	2016-2017 Total Revenue	% Change		2017-2018 Total Expenses	2016-2017 Total Expenses	% Change			
200101 200151 200105	Advancement Admin Alumni Affairs Advancement Admin					405,060 20,700 9,282	636,607 20,700 16,672	-36.4% -44.3%			
	Total					435,042	673,979	-35.5%			

### **Total Expenses**



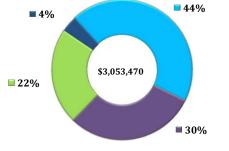




Total

3,053,470

2,673,012



3,303,470 Total Expenses 4,365,040

-24.3%

14.2%



State Apps Contracts & Grants Sales & Service Other

